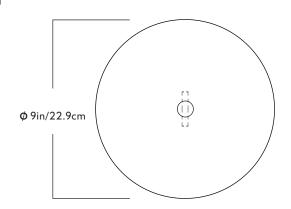
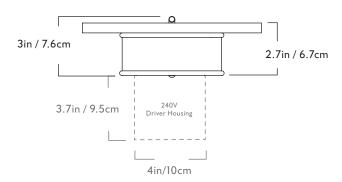
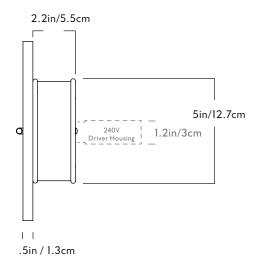
# Roll & Hill







## Roll&Hill

#### Series Sconce

# Product

# Pith

#### Dimensions L 9in/22.9cm

L 9in/22.9cm x W 9in/22.9cm D 3in / 7.6cm

# Weight 4lb/1.8kg

### Materials

Brass, Aluminum, Terrazzo, Acrylic

### Pith - Terrazzo

# Finishes/Colors Black Groy Ambor Groy

Black, Grey Amber, Grey Green, Palm Green

### Hardware

Available in Thumb nut and Toggle options

### Driver location

120V: Driver to be installed in the wall

240V: Driver to be installed in the provided enclosure.

### Fixture Mounting

Designed to be mounted on standard 4 in. Electrical Box.
Two #8-32 screws included.

Additional mounting hardware provided

for 240V versions.

#### Certifications

ADA compliant UL/cUL (120V) CE (240V)

UL/Outdoor wet rated

### 120/277V Illumination

Integrated LED Wattage: 8 W

Lumens: 350 Lumens est.

Color Temperature: 2700 K, 90+ CRI LED Lifetime: 50,000 Hours est. Dimming: 120V - TRIAC, ELV, 0-10V 277V - 0-10V only

### 240V Illumination Integrated LED

Wattage: 8 W

Lumens: 350 Lumens est.

Color Temperature: 2700 K, 90+ CRI LED Lifetime: 50,000 Hours est. Dimming: TRIAC, ELV or 0-10V

### **Driver location**

Driver located in canopy

#### Fixture Mounting

Designed to be mounted on standard 4in. Electrical Box.

Two #8-32 screws included.

Additional mounting hardware provided

for 240V versions.